	ASSEMBLY#		DESCRIPTION	
$\overline{}$	61454-000	INJECTOR ASSY, #0	00, 7000	
(D2)	ITEM #	PART NUMBER	DESCRIPTION	QTY
_	1	18274-000	NOZZLE, INJECTOR, #000, BROWN	1
F	2	18275-000	THROAT, INJECTOR, #000, BROWN	1
	3	40969-01	CAGE, BALL, MACH, 7000, INJECTOR	1
	4	13771-01	O-RING, -012	2
	5	BR10209-01	QUAD RING, -010	1
	6	40962	BALL, 1/4", POLYPROPLENE	1
	7	41111	DISPERSER	1
	ASSEMBLY#		DESCRIPTION	
	61454-00	INJECTOR ASSY, #0	0, 7000	
	ITENA U		DECODIDION	TOTY

	ASSEMBLY #		DESCRIPTION	
(D2) (F)	61454-00	INJECTOR ASSY, #00	JECTOR ASSY, #00, 7000	
D2	ITEM #	PART NUMBER	DESCRIPTION	QTY
	1	18274-00	NOZZLE, INJECTOR, #00, VIOLET	1
(F)	2	18275-00	THROAT, INJECTOR, #00, VIOLET	1
	3	40969-01	CAGE, BALL, MACH, 7000, INJECTOR	1
	4	13771-01	O-RING, -012	2
	5	BR10209-01	QUAD RING, -010	1
	6	40962	BALL, 1/4", POLYPROPLENE	1
	7	41111	DISPERSER	1

		ASSEMBLY#		DESCRIPTION			
(D2) 61454-0 INJEC			INJECTOR ASSY, #0,	JECTOR ASSY, #0, 7000			
		ITEM #	PART NUMBER	DESCRIPTION	QTY		
		1	18274-0	NOZZLE, INJECTOR, #0, RED	1		
	F	2	18275-0	THROAT, INJECTOR, #0, RED	1		
		3	40969-01	CAGE, BALL, MACH, 7000, INJECTOR	1		
		4	13771-01	O-RING, -012	2		
		5	BR10209-01	QUAD RING, -010	1		
		6	40962	BALL, 1/4", POLYPROPLENE	1		
		7	41111	DISPERSER	1		
		ASSEMBLY#		DESCRIPTION			
		04.45.4.4	INTIECTOR ACCOVATIA	TOTO D. A. CO.V. 114, 7000			

	ASSEMBLY#		DESCRIPTION				
	61454-1	INJECTOR ASSY, #1,	7000				
(D2)	ITEM #	PART NUMBER	DESCRIPTION	QTY			
	1	18274-1	NOZZLE, INJECTOR, #1, WHITE	1			
\widehat{F}	2	18275-1	THROAT, INJECTOR, #1, WHITE	1			
\cdot	3	40969-01	CAGE, BALL, MACH, 7000, INJECTOR	1			
	4	13771-01	O-RING, -012	2			
	5	BR10209-01	QUAD RING, -010	1			
	6	40962	BALL, 1/4", POLYPROPLENE	1			
	7	41111	DISPERSER	1			
	<u> </u>	<u> </u>					

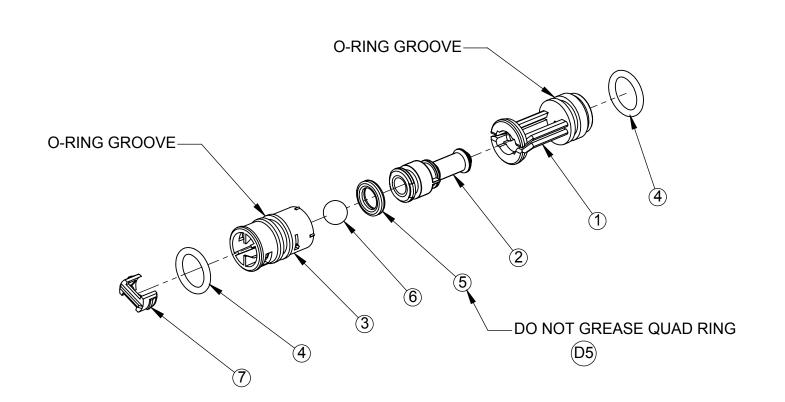
	ASSEMBLY #	DESCRIPTION		
	61454-2	INJECTOR ASSY, #2,	7000	
(D2)	ITEM #	PART NUMBER	DESCRIPTION	QTY
	1	18274-2	NOZZLE, INJECTOR, #2, BLUE	1
(F)	2	18275-2	THROAT, INJECTOR, #2, BLUE	1
	3	40969-01	CAGE, BALL, MACH, 7000, INJECTOR	1
	4	13771-01	O-RING, -012	2
	5	BR10209-01	QUAD RING, -010	1
	6	40962	BALL, 1/4", POLYPROPLENE	1
	_			

	ASSEMBLY #	DESCRIPTION		
	61454-3	INJECTOR ASSY, #3,	7000	
(D2)	ITEM #	PART NUMBER	DESCRIPTION	QTY
	1	18274-3	NOZZLE, INJECTOR, #3, YELLOW	1
F	2	18275-3	THROAT, INJECTOR, #3, YELLOW	1
	3	40969-01	CAGE, BALL, MACH, 7000, INJECTOR	1
	4	13771-01	O-RING, -012	2
	5	BR10209-01	QUAD RING, -010	1
	6	40962	BALL, 1/4", POLYPROPLENE	1

	ASSEMBLY #	DESCRIPTION		
\bigcirc	61454-4	INJECTOR ASSY, #4,	7000	
(D2)	ITEM #	PART NUMBER	DESCRIPTION	QTY
(F)	1	18274-4	NOZZLE, INJECTOR, #4, GREEN	1
\cup	2	18275-4	THROAT, INJECTOR, #4, GREEN	1
	3	40969-01	CAGE, BALL, MACH, 7000, INJECTOR	1
	4	13771-01	O-RING, -012	2
	5	BR10209-01	QUAD RING, -010	1
	6	40962	BALL, 1/4", POLYPROPLENE	1

	ASSEMBLY #	DESCRIPTION		
(D2)	61454-5	INJECTOR ASSY, #5,	7000	
(DZ)	ITEM #	PART NUMBER	DESCRIPTION	QTY
	1	18274-5	NOZZLE, INJECTOR, #5, GRAY	1
(F)	2	18275-5	THROAT, INJECTOR, #5, GRAY	1
	3	40969-01	CAGE, BALL, MACH, 7000, INJECTOR	1
	4	13771-01	O-RING, -012	2
	5	BR10209-01	QUAD RING, -010	1
	6	40962	BALL, 1/4", POLYPROPLENE	1

	REVISIONS						
ZONE	ECN	REV.	DESCRIPTION	DATE	APP'D		
	10646	В	RELEASE DRAWING	03-31-03	PWS		
	11246	С	RELEASE PART NUMBERS INTO PRODUCTION, ADDED NOTES 8 & 9.	8-28-03	PWS		
	11467	D	D1 WAS KIT, D2 WAS KIT, D3 ADD BAG P/N, D4 REVISED NOTE, D5 ADD NOTE	10-16-03	PWS		
	16359	Е	UPDATED EXPLODED VIEW; CORRECTED ASSEMBLY MATES; ADDED SECTION VIEW; NO ENGINEERING/SPECIFICATION CHANGES	09-08-06	STM		
	16663	F	UPDATED BOM FOR ALL CONFIGURATIONS: 10209-01 WAS 10209	01-12-07	STM		



ASSEMBLY INSTRUCTIONS

BALL (ITEM #6) PLACED INTO CAGE (ITEM #3).
 QUAD RING (ITEM #5) PLACED IN GROOVE INSIDE CAGE (ITEM #3).
 THROAT (ITEM #2) PLACED IN CAGE (ITEM #3) ALIGNING TABS OF CAGE WITH SLOTS IN THROAT FLANGE, WHEN THROAT IS IN PLACE, ROTATE 1/4 TURN (90°).
 NOZZLE (ITEM #1) SNAPPED IN PLACE ON THROAT (ITEM #3).
 O-RING (ITEM #4) PLACED IN GROOVE IN MIDDLE OF CAGE (ITEM #3).

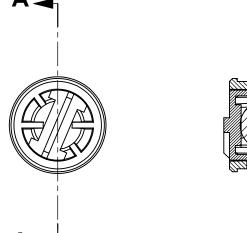
6) O-RING (ITEM #4) PLACED IN GROOVE OF NOZZLE (ITEM #1).
7) ON ASSEMBLIES -000, -00, -0, -1, DISPERSER (ITEM #7) IS SNAPPED INTO SLOTS

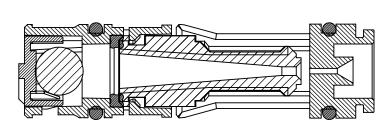
OF CAGE (ITEM #3).

NOTE: DO NOT PUT DISPERSER (ITEM#7) IN CAGE (ITEM #3) OF ASSEMBLIES -2, -3, -4, -5.

8) PLACE ASSEMBLY IN BAG P/N 16895

9) USE SERVICE ASSEMBLY ID LABEL.





SECTION A-A SCALE 2 : 1

LAST MODIFIED: 01/30/2007 11:28 **CRITICALITY SYMBOLS PER QPSP-001.2** ☐ LEVEL I ☐ LEVEL II ☐ LEVEL III **PARTS LIST** THIS DOCUMENT IS SOLELY THE PROPERTY OF PENTAIR WATER TREATMENT. REPRODUCTION, USE DISCLOSURE, OR TRANSMISSION OF THIS DOCUMENT OR DETAILS CONTAINED THIRD ANGLE PROJECTION P.O. BOX 730 BROOKFIELD, WI 53008-0730 **Pentair** HEREIN, IN PART OR IN WHOLE, IS PROHIBITED WITHOUT THE WRITTEN CONSENT OF PENTAIR WATER TREATMENT ENGINEERING. THIS DOCUMENT AND ANY COPIES SHALL BE **Water Treatment APPROVALS** DATE RETURNED TO PENTAIR WATER TREATMENT UPON WRITTEN REQUEST. TITLE DO NOT SCALE DRAWING. DIMS. ARE IN INCHES [mm] INTERPRET DIMS AND TOLERANCES PER ASME Y14.5M -1994 DRAWN INJECTOR ASSY,7000 03/2<u>8/2003</u>(D1) TJM UNLESS OTHERWISE SPECIFIED: CORNER FILLETS R.005-.020 [.127-.508] TOLERANCES:
ANGLES ± .5°
1 PLACE .X ± .015
2 PLACE .XX ± .01 CHECKED SIZE REV NAME DATE 61454 APPROVED 3 PLACE .XXX ± .005 SCALE SOLIDWORKS FORMAT SHEET 1 OF 1 DATE NAME

2